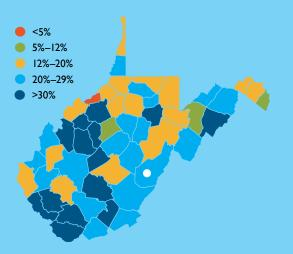
POCAHONTAS COUNTY

2024 KIDS COUNT Data Book

KIDS COUNT provides an annual snapshot of the well-being of West Virginia children statewide and on a county-by-county basis to inform policymakers, advocates, and the general public. For more West Virginia data, visit **datacenter.kidscount.org**.



PERCENTAGE OF KIDS UNDER THE POVERTY LINE



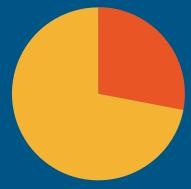
Percentage of children in each county that live in households with an income less than 100 percent of the Federal Poverty Level, which is \$23,030 annually for a family of three. *Current data from 2022*

DEMOGRAPHICS Current data from 2023	POCAHONTAS COUNTY	WEST VIRGINIA
Total Population of County (all ages)	7,819	1,775,156
Population of County (under 18)	1,403	351,543
White	93.8%	91.3%
Black	2.5%	4.2%
Hispanic	2.1%	3.4%
Other	0.5%	1.0%

COUNTY LEVEL DATA POCAHONTAS COUNTY

POVERTY

Percent of children in Pocahontas County living in poverty. *Current data from 2022*



CHILDREN BELOW 100% OF POVERTY 27.7%

CHILDREN ABOVE 100% OF POVERTY 72.3% UNINSURED KIDS Current data from 2022



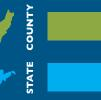
of kids under 6 in Pocahontas County do not have health insurance.

FOOD INSECURITY Current data from 2022



kids under 18 in Pocahontas County do not have enough to eat.

MEDIAN HOUSEHOLD INCOME Current data from 2022







2024 KIDS COUNT Data Book of County





Public School Enrollment Total headcount enrollment, 2023-24	918	245,047
Fourth Grade Reading Proficiency Percentage of fourth graders proficient in reading, 2023-24	46.3%	46.6%
Eighth Grade Math Proficiency Percentage of eighth graders proficient in math, 2023-24	30.3%	28.7%
Graduation Rate 2023 four year cohort	93.3%	92.6%
Students With Special Needs Percentage of students with a disability, 2023-24	17.2%	19.7%

HEALTH

Children Under Age Six Without Health Insurance As a percentage, 2022	0.6%	2.6%
Children Insured Through Medicaid Percentage of children insured by Medicaid, 2022	67.8%	47.4%
Live Births 2021	65	17,189
Pre-Term Births Percentage of live births born before 37 weeks of pregnancy, 2021	NA	12.8%

ECONOMIC

Children Participating in SNAP Supplemental Nutrition Assistance Program, 2023	390	99,912
Households With Children Who Receive TANF Temporary Assistance for Needy Families, 2023	36	8,654
Children Under Age Six With All Available Parents in Workforce 2022	133	62,000

FAMILY & COMMUNITY

Children Receiving Child Care Assistance Average number of children receiving child care assistance monthly, 2023	19	11,991
Child Care Gap Additional child care slots needed for children under six with working parents	72	24,855
Rate of Children With Juvenile Criminal System Involvement Rate per 1,000, 2022	0.71	5.78
Children in Child Welfare System Children in state custody, 2024	11	5,967

KIDS COUNT is produced by West Virginia Center of Budget and Policy (WVCBP) and funded, in part, by the Annie E. Casey Foundation. The findings and conclusions presented are those of WVCBP and do not necessarily reflect the opinions of the Foundation. www.WVPolicy.org

