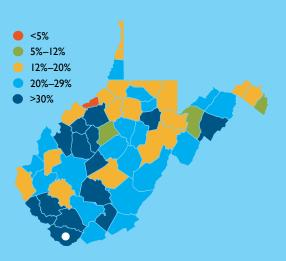
2024 KIDS COUNT Data Book

KIDS COUNT provides an annual snapshot of the well-being of West Virginia children statewide and on a county-by-county basis to inform policymakers, advocates, and the general public. For more West Virginia data, visit **datacenter.kidscount.org**.



PERCENTAGE OF KIDS UNDER THE POVERTY LINE



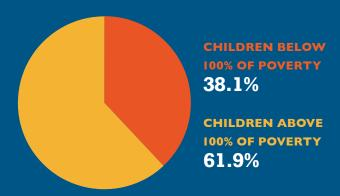
Percentage of children in each county that live in households with an income less than 100 percent of the Federal Poverty Level, which is \$23,030 annually for a family of three. *Current data from 2022*

DEMOGRAPHICS Current data from 2023	MCDOWELL COUNTY	WEST VIRGINIA
Total Population of County (all ages)	17,850	1,775,156
Population of County (under 18)	3,885	351,543
White	90.8%	91.3%
Black	6.1%	4.2%
Hispanic	1.6%	3.4%
Other	0.3%	1.0%

COUNTY LEVEL DATA MCDOWELL COUNTY

POVERTY

Percent of children in McDowell County living in poverty. *Current data from 2022*



UNINSURED KIDS

Current data from 2022



of kids under 6 in McDowell County do not have health insurance.

FOOD INSECURITY


Current data from 2022



kids under 18 in McDowell County do not have enough to eat.

MEDIAN HOUSEHOLD INCOME

Current data from 2022



MCDOWELL COUNTY

2024 KIDS COUNT Data Book







EDUCATION

Public School Enrollment Total headcount enrollment, 2023-24	2,353	245,047
Fourth Grade Reading Proficiency Percentage of fourth graders proficient in reading, 2023-24	36.4%	46.6%
Eighth Grade Math Proficiency Percentage of eighth graders proficient in math, 2023-24	7.4%	28.7%
Graduation Rate 2023 four year cohort	84.2%	92.6%
Students With Special Needs Percentage of students with a disability, 2023-24	22.9%	19.7%



HEALTH

Children Under Age Six Without Health Insurance As a percentage, 2022	9.9%	2.6%
Children Insured Through Medicaid Percentage of children insured by Medicaid, 2022	76.3%	47.4%
Live Births 2021	161	17,189
Pre-Term Births Percentage of live births born before 37 weeks of pregnancy, 2021	15.5%	12.8%



ECONOMIC

Children Participating in SNAP Supplemental Nutrition Assistance Program, 2023	1,685	99,912
Households With Children Who Receive TANF Temporary Assistance for Needy Families, 2023	228	8,654
Children Under Age Six With All Available Parents in Workforce 2022	711	62,000



FAMILY & COMMUNITY -

Children Receiving Child Care Assistance Average number of children receiving child care assistance monthly, 2023	45	11,991
Child Care Gap Additional child care slots needed for children under six with working parents	503	24,855
Rate of Children With Juvenile Criminal System Involvement Rate per 1,000, 2022	4.38	5.78
Children in Child Welfare System Children in state custody, 2024	64	5,967

