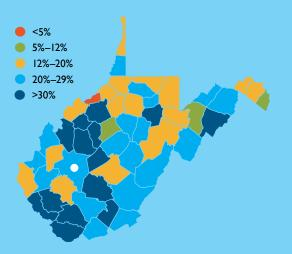
KANAWHA COUNTY

2024 KIDS COUNT Data Book

KIDS COUNT provides an annual snapshot of the well-being of West Virginia children statewide and on a county-by-county basis to inform policymakers, advocates, and the general public. For more West Virginia data, visit **datacenter.kidscount.org**.



PERCENTAGE OF KIDS UNDER THE POVERTY LINE



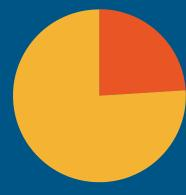
Percentage of children in each county that live in households with an income less than 100 percent of the Federal Poverty Level, which is \$23,030 annually for a family of three. *Current data from 2022*

DEMOGRAPHICS Current data from 2023	KANAWHA COUNTY	WEST VIRGINIA
Total Population of County (all ages)	175,515	1,775,156
Population of County (under 18)	35,729	351,543
White	83.2%	91.3%
Black	9.0%	4.2%
Hispanic	2.4%	3.4%
Other	1.2%	1.0%

COUNTY LEVEL DATA KANAWHA COUNTY

POVERTY

Percent of children in Kanawha County living in poverty. *Current data from 2022*



CHILDREN BELOW 100% OF POVERTY 23.9%

CHILDREN ABOVE 100% OF POVERTY 76.1% UNINSURED KIDS Current data from 2022



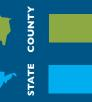
of kids under 6 in Kanawha County do not have health insurance.

FOOD INSECURITY Current data from 2022



kids under 18 in Kanawha County do not have enough to eat.

MEDIAN HOUSEHOLD INCOME Current data from 2022







2024 KIDS COUNT Data Book





Public School Enrollment Total headcount enrollment, 2023-24	23,437	245,047
Fourth Grade Reading Proficiency Percentage of fourth graders proficient in reading, 2023-24	37.8%	46.6%
Eighth Grade Math Proficiency Percentage of eighth graders proficient in math, 2023-24	29.5%	28.7%
Graduation Rate 2023 four year cohort	89.3%	92.6%
Students With Special Needs Percentage of students with a disability, 2023-24	19.1%	19.7%

🛉 HEALTH

Children Under Age Six Without Health Insurance As a percentage, 2022	1.4%	2.6%
Children Insured Through Medicaid Percentage of children insured by Medicaid, 2022	48.5%	47.4%
Live Births 2021	1,739	17,189
Pre-Term Births Percentage of live births born before 37 weeks of pregnancy, 2021	14.5%	12.8%

ECONOMIC

Children Participating in SNAP Supplemental Nutrition Assistance Program, 2023	10,599	99,912
Households With Children Who Receive TANF Temporary Assistance for Needy Families, 2023	946	8,654
Children Under Age Six With All Available Parents in Workforce 2022	6,937	62,000

FAMILY & COMMUNITY

Children Receiving Child Care Assistance Average number of children receiving child care assistance monthly, 2023	1,707	11,991
Child Care Gap Additional child care slots needed for children under six with working parents	2,281	24,855
Rate of Children With Juvenile Criminal System Involvement Rate per 1,000, 2022	1.18	5.78
Children in Child Welfare System Children in state custody, 2024	1,266	5,967

KIDS COUNT is produced by West Virginia Center of Budget and Policy (WVCBP) and funded, in part, by the Annie E. Casey Foundation. The findings and conclusions presented are those of WVCBP and do not necessarily reflect the opinions of the Foundation. www.WVPolicy.org

