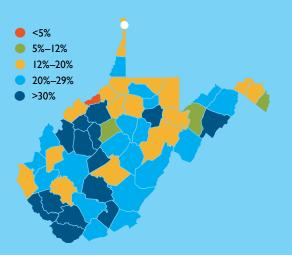
HANCOCK COUNTY

2024 KIDS COUNT Data Book

KIDS COUNT provides an annual snapshot of the well-being of West Virginia children statewide and on a county-by-county basis to inform policymakers, advocates, and the general public. For more West Virginia data, visit **datacenter.kidscount.org**.



PERCENTAGE OF KIDS UNDER THE POVERTY LINE



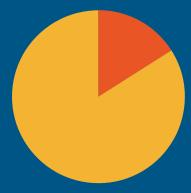
Percentage of children in each county that live in households with an income less than 100 percent of the Federal Poverty Level, which is \$23,030 annually for a family of three. *Current data from 2022*

DEMOGRAPHICS Current data from 2023	HANCOCK COUNTY	WEST VIRGINIA
Total Population of County (all ages)	28,172	1,775,156
Population of County (under 18)	5,398	351,543
White	90.2%	91.3%
Black	3.0%	4.2%
Hispanic	3.1%	3.4%
Other	1.1%	1.0%

COUNTY LEVEL DATA HANCOCK COUNTY

POVERTY

Percent of children in Hancock County living in poverty. *Current data from 2022*



CHILDREN BELOW 100% OF POVERTY 16.5%

CHILDREN ABOVE 100% OF POVERTY 83.5% UNINSURED KIDS Current data from 2022



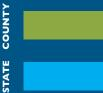
of kids under 6 in Hancock County do not have health insurance.

FOOD INSECURITY Current data from 2022



kids under 18 in Hancock County do not have enough to eat.

MEDIAN HOUSEHOLD INCOME Current data from 2022







2024 KIDS COUNT Data Book 1

HANCOCK COUNTY





Public School Enrollment Total headcount enrollment, 2023-24	3,374	245,047
Fourth Grade Reading Proficiency Percentage of fourth graders proficient in reading, 2023-24	59.6%	46.6%
Eighth Grade Math Proficiency Percentage of eighth graders proficient in math, 2023-24	47.9%	28.7%
Graduation Rate 2023 four year cohort	95.2%	92.6%
Students With Special Needs Percentage of students with a disability, 2023-24	22.6%	19.7%

🛉 HEALTH

Children Under Age Six Without Health Insurance As a percentage, 2022	3.5%	2.6%
Children Insured Through Medicaid Percentage of children insured by Medicaid, 2022	47.5%	47.4%
Live Births 2021	235	17,189
Pre-Term Births Percentage of live births born before 37 weeks of pregnancy, 2021	10.6%	12.8%

ECONOMIC

Children Participating in SNAP Supplemental Nutrition Assistance Program, 2023	2,217	99,912
Households With Children Who Receive TANF Temporary Assistance for Needy Families, 2023	175	8,654
Children Under Age Six With All Available Parents in Workforce 2022	999	62,000

FAMILY & COMMUNITY

Children Receiving Child Care Assistance Average number of children receiving child care assistance monthly, 2023	74	11,991
Child Care Gap Additional child care slots needed for children under six with working parents	525	24,855
Rate of Children With Juvenile Criminal System Involvement Rate per 1,000, 2022	6.11	5.78
Children in Child Welfare System Children in state custody, 2024	97	5,967

KIDS COUNT is produced by West Virginia Center of Budget and Policy (WVCBP) and funded, in part, by the Annie E. Casey Foundation. The findings and conclusions presented are those of WVCBP and do not necessarily reflect the opinions of the Foundation. www.WVPolicy.org

