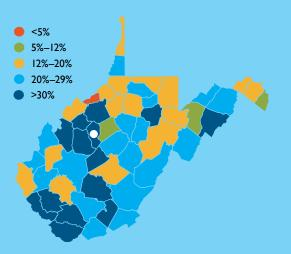
CALHOUN COUNTY

2024 KIDS COUNT Data Book

KIDS COUNT® provides an annual snapshot of the well-being of West Virginia children statewide and on a county-by-county basis to inform policymakers, advocates, and the general public. For more West Virginia data, visit **datacenter.kidscount.org**.



PERCENTAGE OF KIDS UNDER THE POVERTY LINE



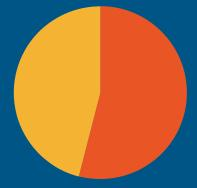
Percentage of children in each county that live in households with an income less than 100 percent of the Federal Poverty Level, which is \$23,030 annually for a family of three. *Current data from 2022*

DEMOGRAPHICS Current data from 2022	CALHOUN COUNTY	WEST VIRGINIA
Total Population of County (all ages)	6,068	1,775,156
Population of County (under 18)	1,194	351,543
White	98.0%	91.3%
Black	0.5%	4.2%
Hispanic	1.7%	3.4%
Other	0.3%	1.0%

COUNTY LEVEL DATA CALHOUN COUNTY

POVERTY

Percent of children in Calhoun County living in poverty. *Current data from 2022*



CHILDREN BELOW 100% OF POVERTY 53.9%

CHILDREN ABOVE 100% OF POVERTY 46.1% UNINSURED KIDS Current data from 2022




of kids under 6 in Calhoun County do not have health insurance.

FOOD INSECURITY Current data from 2022



kids under 18 in Calhoun County do not have enough to eat.







2024 KIDS COUNT Data Book

CALHOUN COUNTY





Public School Enrollment Total headcount enrollment, 2023-24	829	245,047
Fourth Grade Reading Proficiency Percentage of fourth graders proficient in reading, 2023-24	46.9%	46.6%
Eighth Grade Math Proficiency Percentage of eighth graders proficient in math, 2023-24	18.5%	28.7%
Graduation Rate 2023 four year cohort	87.3%	92.6%
Students With Special Needs Percentage of students with a disability, 2023-24	18.2%	19.7%

🛉 HEALTH

Children Under Age Six Without Health Insurance As a percentage, 2022	0.0%	2.6%
Children Insured Through Medicaid Percentage of children insured by Medicaid, 2022	74.6%	47.4%
Live Births 2021	60	17,189
Pre-Term Births Percentage of live births born before 37 weeks of pregnancy, 2021	10.0%	12.8%

ECONOMIC

Children Participating in SNAP Supplemental Nutrition Assistance Program, 2023	290	66,412
Households With Children Who Receive TANF Temporary Assistance for Needy Families, 2023	40	8,654
Children Under Age Six With All Available Parents in Workforce 2022	155	62,000

FAMILY & COMMUNITY

Children Receiving Child Care Assistance Average number of children receiving child care assistance monthly, 2023	9	11,991
Child Care Gap Additional child care slots needed for children under six with working parents	149	24,855
Rate of Children With Juvenile Criminal System Involvement Rate per 1,000, 2022	2.51	5.78
Children in Child Welfare System Children in state custody, 2024	42	5,967

KIDS COUNT in West Virginia is produced by the West Virginia Center on Budget and Policy (WVCBP) and funded, in part, by the Annie E. Casey Foundation. The findings and conclusions presented are those of the WVCBP and do not necessarily reflect the opinions of the Foundation. www.WVPolicy.org

